

Soup Stations

Models: SW2-7QT SW2-11QT

Hatco's Soup Station is designed to provide an attractive appearance while holding preheated soups at safe serving temperatures – whether it's front of the house, self-serve kiosks or catering.

Heat is evenly distributed throughout the unit to hold foods at desired temperatures and the insulated stainless steel design provides easy maintenance and durable performance.

Standard features

- Unit available to accommodate two 7-Quart (7-Liter) or two 11-Quart (10-Liter) round pans
- Stainless steel construction with insulation that provides easy maintenance and durable performance
- Infinite switch with indicator light on both ends of unit that controls nearest well
- Convenient recessed handles
- Comes with 6' (1829 mm) cord and plug attached

Project _		
Item # _		
Quantity		



Options (available at time of purchase only)

Stainless Steel is standard

□ Designer Black available

Upper Shelf with LED Lighting - Stainless Steel is standard Adds 16.21" (412 mm) to height and 1" (25 mm) to depth of unit Shelf - 23.4" W x 8.72" D x 2.00" H (594 x 222 x 51 mm) □ Designer Black available

Accessories (available after purchase)

Backsplash (includes supports) Adds 13.08" (332 mm) to height of unit and 1" (25 mm) to depth of unit

☐ Stainless Steel ☐ Designer Black

Sign Holder (includes supports)

Adds 15.22" (387 mm) to height of unit and 1" (25 mm) to depth of unit (Requires sign 23.25" W x 13.75" H (59 x 349 mm) - not included ☐ Stainless Steel ☐ Designer Black

Upper Shelf (includes supports)

Adds 16.21" (412 mm) to height of unit and 1" (25 mm) to depth of unit Shelf - 23.4" W x 8.72" D x 2.00" H (594 x 222 x 51 mm)

☐ Stainless Steel ☐ Designer Black

4.5" (114 mm) Cup Rail

25.75" W x 4.5" D x 2.42 H" (654 x 114 x 62 mm)

☐ Stainless Steel ☐ Designer Black

Magnetic Graphics

☐ Backsplash - 23.25" W x 11.375" H (591 x 289 mm)

 \square Base (Covers front and two sides) -

Base front - 25" W x 9.25" H (635 x 235 mm)

Base sides - 14.5" W x 9.25" H (368 x 235 mm) with cut-outs for controls and handles

Round Pans

□ 7-Quart (7-Liter) □ 11-Quart (10-Liter)

Notched Lids

□ 7-Quart (7-Liter) □ 11-Quart (10-Liter)

Hinged Lids

☐7-Quart (7-Liter) ☐11-Quart (10-Liter)

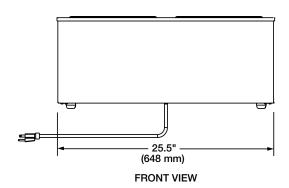


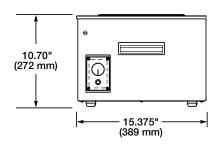






SW2-7QT, -11QT





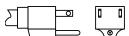
SIDE VIEW

SPECIFICATIONS Soup Stations

Model	Dimensions ↑ (Width x Depth x Height)	Volts	Phase	Watts	Amps	Plug	Cord Location	Ship Weight*
SW2-7QT	25.5" x 15.375" x 10.70" (648 x 389 x 272 mm)	120	Single	750	6.3	NEMA 5-15P	Back of unit	28 lbs. (13 kg)
SW2-11QT	25.5" x 15.375" x 10.70" (648 x 389 x 272 mm)							

PLUG CONFIGURATIONS





PRODUCT SPECS Soup Stations

The Soup Station shall be a Model \dots as manufactured by the Hatco Corporation, Milwaukee, WI 53234 U.S.A.

With 24/7 parts and service assistance (U.S. and Canada only), the Soup Station shall be rated atwalts,volts, and beinches (millimeters) in overall width and beinches (millimeters) in overall depth. It shall consist of stainless steel housing that is insulated, a heated well, a recessed infinite control with indicator light on both

ends of the unit, recessed handles and a 6' (1829 mm) cord with plug attached. Accessories may include upper shelf, backsplash, sign holder, magnetic graphics (front and sides of base and/or backsplash), cup rail and round pans with lids. Warranty consists of 24/7 parts and service assistance (U.S. and Canada only).

HATCO CORPORATION | P.O. Box 340500 Milwaukee, WI 53234-0500 U.S.A. | (800) 558-0607 | (414) 671-6350 Fax: (800) 543-7521 | Int'l. Fax: (414) 671-3976 | www.hatcocorp.com | email: equipsales@hatcocorp.com

^{*} Shipping weight includes packaging.