

Outperform every day.™

# NSF7 REFRIGERATED COLD PAN DROP-IN



### DESCRIPTION

Vollrath's NSF7 Refrigerated Cold Pans hold pre-chilled food at proper serving temperature.

Refrigerated cold drop-ins are best used for holding periods up to 4 hours. For best performance, stainless steel containers are recommended.

Modular drop-in orders cannot be canceled or returned.

#### **False Bottom Options**

Optional perforated false bottom is nominal 1" (2.5 cm) high and constructed of 18-gauge 300 series stainless steel. False bottom will reduce well depth by 1 inch.

 lse Bottom m No.	Fits Drop-In Item No.				
70100	36456				
36913-2	36429				
36914-2	36430				
36915-2	36434				
36916-2	36436				
98855-2	36438				

### Agency Listings



Meet NSF7 performance testing for open top refrigerated buffet units

The Vollrath Company, L.L.C.

Customer Service: 800.628.0830 Canada Customer Service: 800.695.8560

Sheboygan, WI 53081-3201 U.S.A. Main Tel: 800.624.2051 or 920.457.4851

Main Fax: 800.752.5620 or 920.459.6573

1236 North 18th Street

Due to continued product improvement, please consult www.vollrath.com for current product specifications.



Outperform every day.

www.vollrath.com

# ITEMS

ltem No.	Description	Item No.	Description
36456	One Pan	36434	Four Pan
36429	Two Pan	36436	Five Pan
36430	Three Pan	36438	Six Pan

### **FEATURES**

- Top is 18-gauge stainless steel with seamless well
- Molded breaker gasket fitted under drip edge

Project:

Quantity:

Item Number:

- Flat work surface around opening
- A full-perimeter drip edge contains spills and condensation within the stainless steel countertop area of the drop-in
- A 3" (7.6 cm) recess lowers the food pan below the work surface to minimize the impact of ambient air
- The deep well is designed to accommodate standard 12" x 20" (30.5 x 50.8 cm) pans with adaptor bars '
- 1" (2.5 cm) integral drain
- Refrigeration coils surround the exterior side walls of well for maximum cooling
- High-density polyurethane foam insulation surrounds the exterior of the well to provide the most efficient performance and energy savings
- · Condensing unit suspended below well
- Temperature control on compressor
- Exterior housing is 18-gauge galvanized steel
- 6 ft. (183 cm) cord with plug, does not require hard wiring
- On/Off switch is mounted on side of compressor housing
- Positioning clips provided to center drop-in within cutout
- Designed for top-mount installationRefrigerant is R134A to meet federal standards

#### WARRANTY

All models shown come with Vollrath's standard warranty against defects in materials and workmanship. For full warranty details, please refer to www.Vollrath.com.

# **CLEARANCE REQUIREMENTS**

- · Zero clearance installation on all sides
- For best performance, prevent drafts and room air currents from disturbing the curtain of cold air immediately above the food pans
- This unit is made for use in an ambient temperature below 86 °F (30 °C). Using in warmer temperatures will take unit out of NSF compliance. Modifying refrigeration parameters may void the warranty.
- · See back page for ventilation requirements

**Approvals** 

Technical Services techservicereps@vollrathco.com Induction Products: 800.825.6036 Countertop Warming Products: 800.354.1970 All Other Products: 800.628.0832

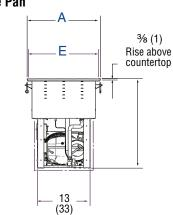
Date

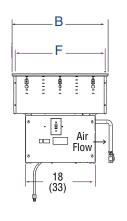
NSF7 Refrigerated Cold Pan Drop-in

#### REFRIGERATED COLD PAN DROP-IN NSF7

**DIMENSIONS** (Inches (cm))

## **One Pan**



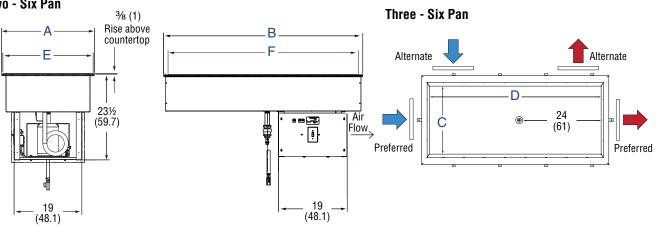


# **VENTING REQUIREMENTS**

Customer supplied louvers must be installed in surrounding cabinet to ensure adequate ventilation. One intake and one discharge louver are required. Preferred louver location is the short ends of the cabinet.

One and Two Pan Alternate Alternate 0 D С Preferred Preferred





# **SPECIFICATIONS**

ltem No.	Pan Size	Overall		Inner (Lower) C		Cuto	ut*	Compressor				
		Α	B	C	D	E	F	(HP)	Voltage	Amps	Plug	Receptacles
36456	One	18½16 (45.9)	26 (66)	117⁄8 (30.2)	197⁄8 (50.5)	175⁄16 (44)	25¼ (64.1)	1/5		3.8	NEMA 5-15P	120V
36429	Two		29 (73.6)		24¾ (62.9)		28¼ (71.8)	1/4	120			
36430	Three		41½ (105.4)	197/8 501/4 251/4			40¾ (103.5)					NEMA NEMA   5-15R 5-20R
36434	Four	(66) (13	54¾ (139.1)		54 (137.2)	1/3	-	7.2	7.2			
36436	Five		68 (172.7)		63 (160)		67¼ (170.8)	1/2		11	NEMA 5-20P	
36438	Six		81 <sup>1</sup> / <sub>4</sub> (206.4)		75¾ (192.4)		80½ (204.5)					

Opening cutout must have a 7/8" (2.2 cm) corner radius.



www.vollrath.com

The Vollrath Company, L.L.C. 1236 North 18th Street Sheboygan, WI 53081-3201 U.S.A. Main Tel: 800.624.2051 or 920.457.4851 Main Fax: 800.752.5620 or 920.459.6573 Customer Service: 800.628.0830 Canada Customer Service: 800.695.8560

**Technical Services** techservicereps@vollrathco.com Induction Products: 800.825.6036 Countertop Warming Products: 800.354.1970 All Other Products: 800.628.0832

© 2016 The Vollrath Company L.L.C.