

"Your Solutions Partner"

Specifications

F.O.B Sedalia, Missouri 65301



OPTIONS:

- ☐ Sliding doors A328-xPG/xSS
- Door locks
- ☐ Serving shelves w/glass protector panels A956-460 x
- ☐ Glass display shelves A98x
- ☐ Self Service Canopies TS530-xx, TS530-xx-1SN
- ☐ Buffet shelves A83x/A93x
- ☐ Adapter bars A513, A515, A516
- Adapter panels A, B, C, D, E, F, G, H
- ☐ Stainless steel carving boards A442-x-S/A445-xS
- Wood carving boards A442-xW/A445-xW
- ☐ Solid tray slides ASOLID FX/HD
- ☐ 3 bar tray slides
- ☐ Kick plates
- ☐ 5" casters, 2 swivel w/locks AACA-SW
- □ Die stamped openings 12" x 20" (Hot Food Style Top) AHFST
- ☐ Stainless steel dish shelf A441-xS
- ☐ Drop brackets on tray slide AHD-BRKT-3BTS
- ☐ False bottom perforated, stainless ACMOD-5, -6, -7
- 8" deep liner
- Open base omit undershelves
- ☐ Veneered plastic laminate panels on body
- Special powder coat painted body
- Body latches **14695**

AGENCY LISTINGS:



DUKE MANUFACTURING CO. 2305 N. Broadway St. Louis, MO 63102

800.735.3853 Toll Free 314-231-1130 In Missouri 314.231.5074 Fax www.dukemfg.com

Approval Stamp(s):		

PRODUCT I	NFORMATION:
PROJECT:	
ITEM:	
QUANTITY:	

MODEL:

AeroServ Serving Systems Cold Pan Units - Ice Cooled

313-25	46" length unit/40" length top surface
314-25	60" length unit/54" length top surface
325-25	74" length unit/68" length top surface

TOP:

- 20 gauge, 300 Series stainless steel
- Cut-out, flanged down and attached to perimeter trough

LINER:

- 18 gauge, 300 Series stainless steel 5" deep
- Insulated on all four sides and bottom
- 1" cast brass drain and plug

BODY:

D				
Paint	arın	or stain	ess	steel

- Choice of (12) powder coat paint colors (must choose one)
 - □ #217105 Designer White □ #217103 Natural Almond
 □ #217150 Orange □ #217154 Racing Red
 □ #217107 Hollyberry Red □ #217120 Sky Blue
 □ #217127 Fence Green □ #217152 Stone Gray
 □ #217102 Silver Hammer □ #217113 Brown Kickplate
 □ #217101 Semi-Gloss Black □ #217125 Textured Black
- Flanged or channeled edges
- Welded together with local reinforcements
- Mounted on 6" stainless steel legs with adjustable feet

SHORT FORM SPECIFICATIONS:

Duke AeroServ Serving Systems - Cold Pan Units - Ice Cooled - Top shall be constructed of 20 gauge, 300 Series stainless steel, flanged down into heavy gauge, 300 Series stainless steel ice pan, 5" deep. Ice pan shall be 19-7/8"W x 6" shorter than length of top, insulated on all four sides and bottom and equipped with 1" cast brass drain and plug. Unit to have intermediate shelf. Body and shelves shall be formed of paint-grip steel with powder coat paint or stainless steel with integrally flanged or channeled edges for rigidity and structural strength. Each body individually welded together with local reinforcements as required. 6" polished stainless steel legs to be furnished. Must add "PG" to model number for Paint Grip Bodies, "SS" for Stainless steel bodies.

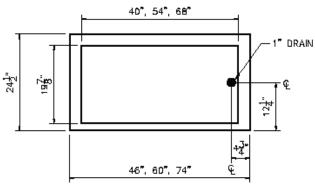
ASC-05



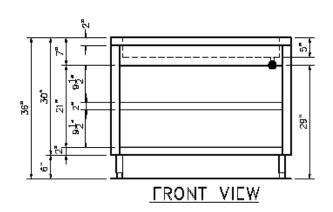
AEROSERV SERVING SYSTEMS Cold Pan Units - Ice Cooled

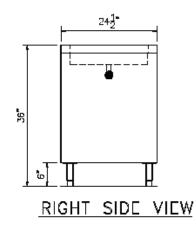
□ 325-25 74" length unit / 68" length surface

LEGEND
DDAINLOCATION



TOP VIFW





FREIGHT CLASS: 150

DIMENSIONS:

	De	epth	Width Height		Cube We		ight	Cold Pan Length			
Model	in	cm	in.	cm	in.	cm	ft. crated	lbs	kg	in.	cm
313-25	46	116.8	24-1/2	62.2	36	91.4	37.7	220	100.0	40	101.6
314-25	60	152.4	24-1/2	62.2	36	91.4	47.9	284	129.1	54	137.2
325-25	74	188.0	24-1/2	62.2	36	91.4	58.1	349	158.6	68	172.7



DUKE MANUFACTURING CO. 2305 N. Broadway St. Louis, MO 63102

800.735.3853 Toll Free 314.231.5074 Fax www.dukemfg.com

06/08 Printed in U.S.A © 2008, Duke Manufacturing Co.