Catalog No. ASC-MECHCOLD



"Your Solutions Partner"

# **Specifications**

F.O.B Sedalia, Missouri 65301



#### **OPTIONS:**

- ☐ Sliding doors A328-xPG/xSS
- Door locks
- □ 220v 50Hz compressor
- ☐ Condensate evaporator COND-EVAP
- ☐ Serving shelves w/glass protector panels A956-460 x
- ☐ Glass display shelves A98x
- ☐ Self Service Canopies T\$530-xx, T\$530-xx-1\$N
- ☐ Buffet shelves A83x
- ☐ Adapter bars A513, A515, A516
- ☐ Adapter panels A, B, C, D, E, F, G, H
- ☐ Stainless steel carving boards A442-x-S/A445-xS
- ☐ Wood carving boards A442-xW/A445-xW
- ☐ Solid tray slides SOLID FX/HD
- ☐ 3 bar tray slides
- ☐ Kick plates
- □ 5" casters, 2 swivel w/locks AACA-SW
- ☐ Die-stamped openings 12" x 20" (Hot Food Style Top) AHFST
- ☐ Stainless steel dish shelf A441-xS
- ☐ Drop brackets on tray slide AHD-BRKT-3BTS
- ☐ False bottom perforated, stainless ACMOD-5, -6, -7
- ■8" deep liner
- ☐ Veneered plastic laminate panels on body
- ☐ Special powder coat painted body
- ☐ Body latches 14695

#### **AGENCY LISTINGS:**



DUKE MANUFACTURING CO. 2305 N. Broadway St. Louis, MO 63102

800.735.3853 Toll Free 314-231-1130 In Missouri 314.231.5074 Fax www.dukemfg.com

App	proval Stamp(s):					
PR(	DDUCT INFORMATION: DJECT: M: ANTITY:					
Aeı	DEL: roServ Serving Syst d Pan Units - Mechanica		Ice			
	315-25 316-25 327-25	46" length unit/ 40" length pan 60" length unit/54" length pan 74" length unit/68" length pan				
TOP	o: I 20 gauge, 300 Series stainl	less steel				
	ER: I 18 gauge, 300 Series stain I Insulated on all four sides a I 1" cast brass drain and plu I Condensing unit, refrigeran plug - NEMA 5-15, R134A F	and bottom g t coil, controls,		iric cord and		
BODY	f: Paint grip or stainless steel Choice of (12) powder coat		nust (	choose one)		
	#217105 - Designer   #217105 - Orange   #217107 - Hollyberry   #217127 - Fence Gre   #217102 - Silver Han   #217101 - Semi-Glos	White Red een nmer		#217103 - Natural Almond #217154 - Racing Red #217120 - Sky Blue #217152 - Stone Gray #217113 - Brown Kickplate #217125 - Textured Black		
	Flanged or channeled edge Welded together with local Compressor compartment	reinforcements		ered arille		

■ Mounted on 6" stainless steel legs with adjustable feet

#### SHORT FORM SPECIFICATIONS:

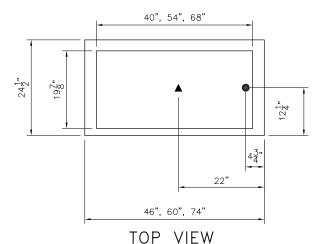
**Duke AeroServ Serving Systems - Cold Pan Units - Mechanically Assisted Ice** Cooled. Top shall be constructed of 20 gauge, 300 Series stainless steel flanged down into heavy gauge, 300 Series stainless steel pan, 5" deep. Liner shall be 19-7/8"W x 6" shorter than length of top, insulated on all four sides and bottom and equipped with 1" cast brass drain and plug. Equipped with refrigerant coil, condensing unit, controls and electric cord and plug. Compressor compartment covered by removable louvered grille. Body and shelves shall be formed of paint-grip steel with powder coat paint or stainless steel with integrally flanged or channeled edges for rigidity and structural strength. Each body individually welded together with local reinforcements as required. 6" polished stainless steel legs to be furnished. Must add "**PG**" to model number for Paint Grip Bodies, "SS" for Stainless steel bodies.

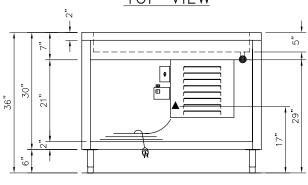


## **AEROSERV SERVING SYSTEMS Cold Pan Units - Mechanically Cooled Assisted Ice**

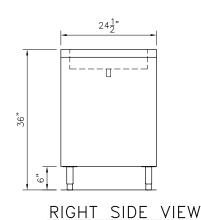
**315-25** 46" length unit / 40" length pan 316-25 60" length unit / 54" length pan 327-25 74" length unit / 74" length pan

LEGEND
▲ - ELECTRIC CONNECTION POINT SINGLE PHASE
• - DRAIN LOCATION





FRONT VIEW



**DIMENSIONS:** FREIGHT CLASS: 150

	De	pth	Wic	lth	Hei	ght	Cube		Weight		Cold Pan Length	
Model	in	cm	in.	cm	in.	cm	<b>ft.</b> crated	lbs	kg	in.	cm	
315-25	46	116.8	24-1/2	62.2	36	91.4	37.7	220	100.0	40	101.6	
316-25	60	152.4	24-1/2	62.2	36	91.4	47.9	284	129.1	54	137.2	
327-25	74	188.0	24-1/2	62.2	36	91.4	58.1	349	158.6	68	172.1	

### **ELECTRICAL SPECIFICATIONS**

	120		
Model	Amps	NEMA	HP
315-25	2.7	5-15	1/5
316-25	6.0	5-15	1/4
327-25	6.0	5-15	1/4

06/08

Printed in U.S.A



**DUKE MANUFACTURING CO.** 2305 N. Broadway St. Louis, MO 63102

800.735.3853 Toll Free 314.231.5074 Fax www.dukemfg.com

© 2008, Duke Manufacturing Co. Specification subject to change

"Your Solutions Partner"