

### GRIDDLES & CHARBROILERS

## WSPR STOCKPOT RANGES



Model WSPR1







#### **SPECIFICATIONS**

#### **Exterior Dimensions:**

18" wide x \_\_\_\_\_" deep x 22½" to 24" working height on adjustable legs

CSA design certified. NSF listed.

SPECIFY TYPE OF GAS WHEN ORDERING. SPECIFY ALTITUDE WHEN ABOVE 3,999 FT.

□ WSPR1 One section, 18" wide x 24.5" deep□ WSPR2F Two sections, 18" wide x 49" deep

#### STANDARD FEATURES

- Stainless steel front and sides.
- Heavy cast iron top grate(s).
- Two concentric 55,000 BTU/hr. ring-type burners per 18" section; 110,000 BTU/hr. input per section.
- Standing pilot ignition system.
- Two infinite heat control valves per section.
- Heat shield to protect control valves.
- 3/4" rear gas connection and gas pressure regulator.
- One year limited parts and labor warranty.





### GRIDDLES & CHARBROILERS

# WSPR STOCKPOT RANGES

#### **INSTALLATION REQUIREMENTS:**

- A gas pressure regulator sized for this unit was included. Natural Gas 5" W.C. Propane Gas 10" W.C.
- 2. Gas line connecting to appliance must be  $^3\!4$ " diameter or larger. If flexible connectors are used, the inside diameter must be the same as the  $^3\!4$ " pipe.
- An adequate ventilation system is required for commercial cooking equipment. Information may be obtained by writing to the National Fire Protection Association, 1 Batterymarch Park, Quincy, MA 02169, www.NFPA.org. When writing refer to NFPA No. 96.
- These units are manufactured for installation in accordance with National Fuel Gas Code, ANSI-Z223.1/NFPA #54 (latest edition). Copies may be obtained from The American Gas Association,

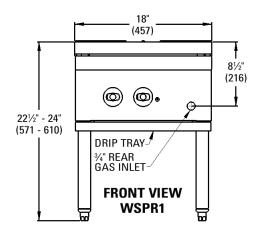
Accredited Standards Committee Z223 @ 400N. Capital St. NW, Washington, DC 20001, or the Secretary Standards Council, NFPA, 1 Batterymarch Park, Quincy, MA 02169-7471.

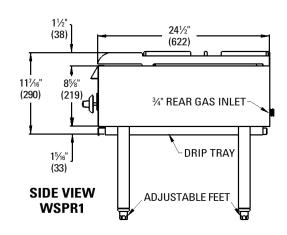
#### **NOTE: In the Commonwealth of Massachusetts**

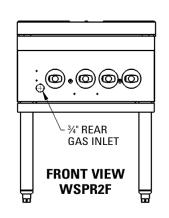
All gas appliances vented through a ventilation hood or exhaust system equipped with a damper or with a power means of exhaust shall comply with 248 CMR.

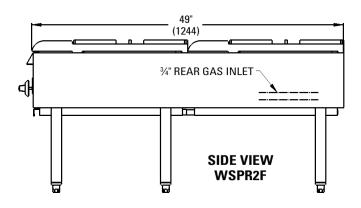
5. Clearances:	Combustible	Non-Combustible	
Rear	24"	4"	
Sides	18"	0"	

6. This appliance is manufactured for commercial installation only and is not intended for home use.









MODEL	TOTAL BTU/HR.	WIDTH	DEPTH	HEIGHT	APPROX. SHIP WT. (LB/KG)
WSPR1	110,000	18"	241/2"	22½" to 24"	145/66
WSPR2F	220,000	18"	49"	22½" to 24"	290/131



P.O. Box 696 Louisville, KY 40201 Toll-free: 1-800-814-2028 Local: 502-778-2791 Quote & Order Fax: 1-800-444-0602

