

HAND SINKS **DROP-IN HAND SINKS**

MODEL:	PROJECT:	ITEM #:	QTY:	

PRODUCT IMAGES



STANDARD FEATURES

Fabrication

20 gauge stainless steel. All seams tig welded and polished

High quality deep drawn

Wall Mounting Bracket

Offset design for added strength

Faucet

HS-1317 & HS-1515: 4" on center faucet with 3 1/2" gooseneck spout supplied (optional upgrade available) HS-2017: 4" on center faucet with 8 1/2" gooseneck spout supplied (optional upgrade available)

Drain

Stainless Steel 1 1/2" drain

Mounting

Studs with fasteners included

Plumbing

1/2" IPS hot and cold water. 1 1/2" IPS drain outlet

Low Lead Compliance

Low Lead Compliant faucet options are available to meet California AB-1953 and Vermont S152 standards

OPTIONAL ACCESSORIES

Chrome Plated 1 1/2" IPS P-Trap

H-103 Wrist Handle Kit

H-109 Upgrade: Low Lead Royal Series Faucet

H-200 **Upgrade:** Low Lead Commercial Series Faucet



Printed in the USA





APPROVED BY:

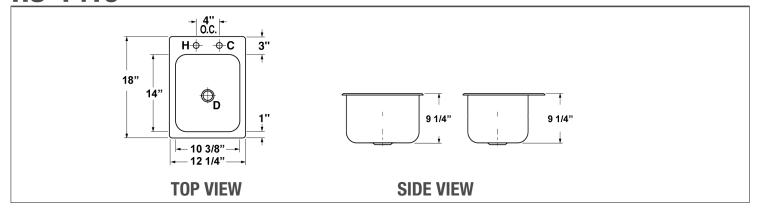
Due to our commitment to continued product improvement, specifications are subject to change without notice.



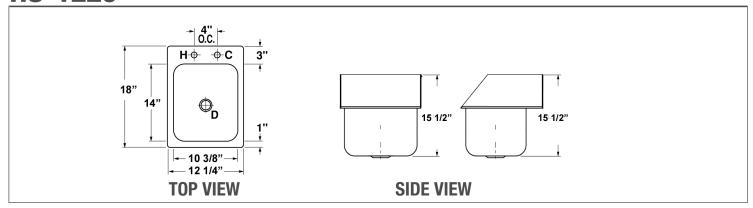
HAND SINKS DROP-IN HAND SINKS

ITEM #: __ PROJECT: MODEL: QTY: __

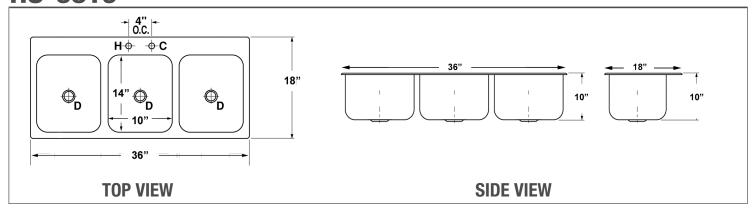
HS-1419



HS-1220



HS-3819





Printed in the USA

CERTIFICATIONS:



APPROVED BY:

Due to our commitment to continued product improvement, specifications are subject to change without notice.