

Job	Item No	

# **Refrigerated Cold Pans**

□ RCP-100 □ RCP-200 □ RCP-300

□ RCP-400 □ RCP-500 □ RCP-600



Model RCP-300

## **DESCRIPTION**

Wells Refrigerated Drop-In Cold Pans hold pre-chilled food products at cold, fresh and safe serving temperatures. All models are completely self-contained in one to six-pan models with individual thermostatic controls, are CFC free and include an 8 ft. 120V cord and plug.

#### **SPECIFICATIONS**

**Exterior** – One-piece top flange and coved-corner interiors constructed of 18 gauge stainless steel. Exterior body constructed of heavy gauge, corrosion resistant steel. Condensing unit mounted on corrosion resistant frame below the cold pan.

**Interior** – CFC free foamed-in-place insulation through-out, 1" drain located in the center for easy cleaning, and recessed ledge for pan support.

Refrigeration – Type 134A or 404A CFC free refrigerant system featuring wrapped coil construction on both sides and bottom, individual thermostats, on/off switch, 8 ft. cord and plug set NEMA 5-15P. Refrigeration system features sight glass, easy service valves, dryer/filter and receiver. Condensing unit may be easily removed for service.

#### STANDARD FEATURES

- ☐ Self contained drop-in design
- ☐ Hold standard 12" by 20" food pans and fractional sized pans
- ☐ Meets NSF Standard 2
- ☐ Stainless steel top and liner for maximum strength and durability
- ☐ 1" drains for ease of cleaning
- On-off switch with 8 ft. cord & plug for ease of installation and operation
- ☐ Type 134A or 404A CFC free refrigerant
- ☐ Fully insulated, CFC free, foamed-in place insulation keeps food cold while saving energy
- ☐ Recessed ledge for pan support and colder, fresher products
- Quick & easy service with sight glass, service valves, filter/ dryer and receiver
- ☐ Limited 1 year parts and labor warranty

## **OPTIONS & ACCESSORIES**

- ☐ 5-year compressor warranty
- ☐ Perforated bottom strainer plate
- ☐ Adaptor bars for fractional sized pans
- ☐ Remote on/off switch
- □ 220/230/240V
- □ 50 cycle
- ☐ Remote models (Includes compressor and condensing units and up to 20' leads)
- ☐ Remote models without compressors or condensing units
- Special condenser orientation and/or compressor rack position
- ☐ 2nd year parts & labor warranty

### **CERTIFICATIONS**





WELLRCP1-06/18



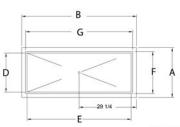


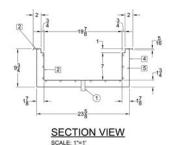
# **Refrigerated Cold Pans**

□ RCP-100 □ RCP-200 □ RCP-300

□ RCP-400 □ RCP-500 □ RCP-600







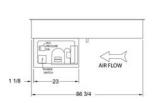
OTE: Specifications are subject to change without notice and are not intended for installation purposes. See installation instructions prior to installing the unit.

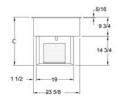


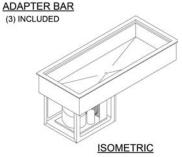
### RCP-400 Shown

COUNTER CUTOUT: 57" X 23 7/8"









FRONT VIEW **OPERAT** 

T VIEW	SIDE VIEW
TOR SIDE	

SPECIFICATIONS							SHIF	PING INF	ORMAT	ION					
	OVEF	RALL DIMENSIONS		INTERIOR DIMENSIONS		CUT OUT D	CUT OUT DIMENSIONS		WEI	WEIGHTS CARTON DIME		ISIONS	CRATE	SIZE	
Model Number	A Front to Back Inches (MM)	B Left to Right Inches (MM)	C Height Inches (MM)	D Front to Back Inches (MM)	E Left to Right Inches (MM)	F Front to Back Inches (MM)	G Left to Right Inches (MM)	Model Number	SHIPPING WEIGHT POUNDS (KG)	INSTALLED WEIGHT POUNDS (KG)	WIDTH Inches (MM)	DEPTH Inches (MM)	HEIGHT Inches (MM)	CUBIC FEET	CUBIC METERS
RCP-100	25-3/8 (645)	17-3/8 (441)	24.5 (622)	19-7/8 (505)	11-7/8 (301)	23-7/8 (606)	15-7/8 (403)	RCP-100	89 (40)	84 (38)	19 (482)	27 (686)	32 (813)	9.5	0.27
RCP-200	25-3/8 (645)	31 (787)	24.5 (622)	19-7/8 (505)	25-1/2 (648)	23-7/8 (606)	29-1/2 (749)	RCP-200	182 (83)	176 (80)	27 (686)	32 (813)	32 (813)	16.0	0.46
RCP-300	25-3/8 (645)	44-3/4 (1137)	24.5 (622)	19-7/8 (505)	39-1/4 (997)	23-7/8 (606)	43-1/4 (1099)	RCP-300	194 (88)	187 (85)	27 (686)	46 (1168)	32 (813)	23.0	0.65
RCP-400	25-3/8 (645)	58-1/2 (1486)	24.5 (622)	19-7/8 (505)	53 (1346)	23-7/8 (606)	57 (1448)	RCP-400	258 (117)	250 (113)	27 (686)	60 (1524)	32 (813)	30.0	0.85
RCP-500	25-3/8 (645)	72-1/4 (1847)	24.5 (622)	19-7/8 (505)	66-3/4 (1695)	23-7/8 (606)	70-3/4 (1797)	RCP-500	278 (126)	269 (122)	27 (686)	73 (1854)	32 (813)	36.5	1.04
RCP-600	25-3/8 (645)	86 (2184)	24.5 (622)	19-7/8 (505)	80-1/2 (2045)	23-7/8 (606)	84-1/2 (2146)	RCP-600	290 (154)	280 (109)	27 (686)	87 (2210)	32 (813)	43.5	1.23

POWER SUPPLY									
Model Number	VOLTS	НР	AMPS	PHASE	POWER SUPPLY	Refrigerant			
RCP-100	115	1/4	5.5	SINGLE	NEMA 5-15P	134A			
RCP-200	115	1/4	5.5	SINGLE	NEMA 5-15P	134A			
RCP-300	115	1/4	5.5	SINGLE	NEMA 5-15P	134A			
RCP-400	115	1/3	6.5	SINGLE	NEMA 5-15P	404A			
RCP-500	115	1/2	6.4	SINGLE	NEMA 5-15P	404A			
RCP-600	115	1/2	6.4	SINGLE	NEMA 5-15P	404A			



Due to periodic changes in designs, methods, procedures, policies and regulations, the specifications contained in this sheet are subject to change without notice. While Wells exercises good faith efforts to provide information that is accurate, we are not responsible for errors or omissions in information provided or conclusions reached as a result of using the specifications. By using the information provided, the user assumes all risks in connection with such use.

