Wood Stone



HEARTH CAPACITY

8" pizzas:	9–	12
10" pizzas:	9	
12" pizzas:	6	
16" pizzas:	4	Considered an operational challenge

Assuming 5-minute cook times, the approximate maximum hourly production capacity can be calculated by multiplying the above numbers by 12. Cook times will also vary depending on "style" of pizza.

FEATURES

- Compact Footprint
- Visible Flame
- High-Temp Cooking
- 3-5 Minute Pizzas
- Medium Production

GUIDE TO MODEL NUMBERS

	Radiant Flame	Wood-Fired Only	Combination	Natural Gas	Liquid Propane	
WS-BL-4355-RFG	X			-NG	-LP	
WS-BL-4355-RFG-W	X		X	-NG	-LP	
WS-BL-4355-W		Х				





Job Name Model

WS-BL-4355

Item#

The Bistro 4355 oven features a door opening 24.5 inches wide x 7.5 inches high. The cooking area is 34 inches wide x 39 inches deep, resulting in a 9.2-square-foot cooking surface. A tensioned steel exoskeleton surrounding the hearth and dome perimeter ensures structural integrity and longevity. Wrapped in spun ceramic fiber insulation and requiring only a 1-inch side clearance to combustibles, the monolithic cast-ceramic hearth and monolithic dome rest on a black powder coat steel stand while the oven body is enclosed with stainless steel.

The oven arrives completely assembled. However, using the optional Lifting System, the oven can be partially disassembled to fit through a 32-inch doorway—see the Installation and Operation Manual for details. It is ETL Listed, ready to install and is made in the USA.

Information about custom finishes, tools and accessories can be found online at: woodstone-corp.com.

FUEL CONFIGURATIONS

GAS-FIRED ONLY: Configured to burn either natural gas (NG) or liquid propane (LP).*

☐ **RADIANT FLAME (RFG):** Heated by an easily adjustable radiant flame (80,500 BTU/hr max. NG) located in the rear of the cooking chamber. User control ensures the ability to balance the oven's radiated top heat with the heat being conducted and radiated from the floor.

□ WOOD-FIRED (W): Wood-fired only.

□ **COMBINATION (-W):** Allows optional wood burning for ovens with gas burner configurations.* Note: Adding wood to an oven with an RFG burner will reduce available hearth capacity.

*Gas type must be specified at time of order.





t. 360.650.1111 tf. 800.988.8103 f. 360.650.1166

Wood Stone Corporation 1801 W. Bakerview Rd. Bellingham, WA 98226 USA info@woodstone-corp.com woodstone-corp.com

REVISED: SPRING 2017, r01

An ongoing program of product improvement may require us to change specifications without notice.

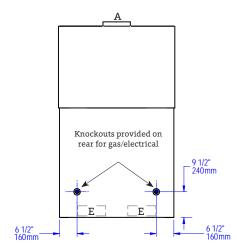




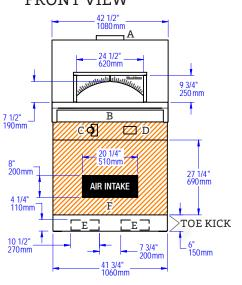
PLAN VIEW

7 1/2" 190 mm A G G 62" 1570 mm

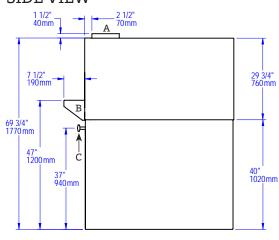
REAR VIEW



FRONT VIEW



SIDE VIEW



UTILITIES SPECIFICATIONS

GAS

Α

В

С

D

Ε

鹵

F

G Gas Connection

Flue Collar Mantle

Flame Height

Control Knob

Digital

Controller

Electrical Connection Service Panel

or Optional

Storage Box

Must Be Left Removable

for Service

Facade or

Cover Over

AIR INTAKE: Do Not

Forklift Here

Gas-Fired Only and Combination

¾ inch gas inlet (FNPT) 80,500 BTU/hr - Natural Gas (NG) OR

68,000 BTU/hr - Propane (LP)

ELECTRICAL

All Models

120 VAC, 2 A, 60 Hz

Connection made on the back of the oven control box. Remove front panel for access; use utility knockouts (provided) to route gas and electrical supplies.

VENTING INFORMATION

The Bistro 4355 has a 10-inch O.D. flue collar and can be direct connected to a power-ventilated, grease-rated chimney or can be vented with a Listed Type 1 exhaust hood, or one constructed in accordance with NFPA 96 and all relevant local and national codes. The oven must be vented in accordance with all relevant local and national codes, and in a manner acceptable to the authority having jurisdiction.

Ship Weight: 2,500 lbs / 1,134 kg





t. 360.650.1111 tf. 800.988.8103 f. 360.650.1166 Wood Stone Corporation 1801 W. Bakerview Rd. Bellingham, WA 98226 USA info@woodstone-corp.com woodstone-corp.com **REVISED: SPRING 2017**

An ongoing program of product improvement may require us to change specifications without notice.

